METROLOGY FOR **CLIMATE ACTION 26–30** SEPTEMBER 2022

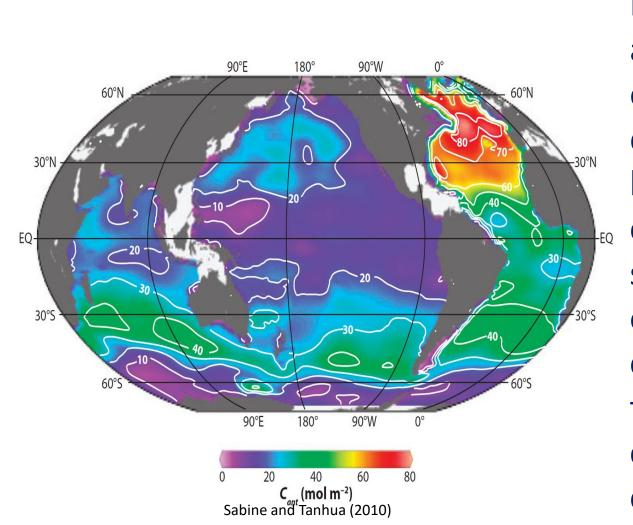
Re-envisioning Carbon Dioxide Reference Materials in Seawater

Regina Easley¹, Jason Waters¹, Michael Fong¹, Kimberly Harris¹, Rebecca Kraft¹, Jennifer Carney¹, Michael Winchester¹, Elizabeth Jewett², Andrew Dickson³

National Institute of Standards and Technology, Gaithersburg, MD (USA)¹ NOAA Ocean Acidification Program, Silver Spring, MD (USA)² Scripps Institution of Oceanography, San Diego, CA (USA)³

ABSTRACT: These ocean is a sink for approximately a fourth of the excess carbon dioxide released into the atmosphere by human activities, causing changes in ocean chemistry and thus pH (ocean acidification). Ensuring a sustained and adequate supply of reference materials for monitoring the carbon dioxide system in seawater is a critical global need. For the past 30 years, these reference materials have been valueassigned and provided by a sole supplier. With burgeoning demand for these materials and supply limitations stressed by the global COVID-19 pandemic, it is crucial to expand upon knowledge gained over the past few decades and work to create a robust network to supply and certify these materials. In this presentation, we will highlight some of the current challenges with the existing production model and will focus our discussion on plans to build the capacity to certify seawater reference materials for total dissolved inorganic carbon and total alkalinity at the National Institute of Standards and Technology (NIST). Additionally, we will explore ways in which NIST's measurement services and partnerships can address future seawater CO₂ measurement needs, expanding the reference material program to support additional measurands such as $\delta^{13}C$, ^{14}C , and pH. This new production model will leverage the measurement capabilities of NIST and other national metrology institutes in the areas of electroanalytical chemistry, stable isotope measurements, and gas metrology to provide metrological traceability to seawater CO₂ reference materials. Furthermore, we envision integrating the reference material program into the existing metrological infrastructure, such as participation in key comparisons associated with the International Committee of Weights and Measures (CIPM) and establishment of a quality assurance program for the user community and/or secondary reference material producers, to ensure long-term quality. These efforts will not only support the existing oceanographic research community but also enhance efforts to expand support for monitoring carbon dioxide in coastal regions and to quantify the effectiveness of ocean carbon dioxide removal technologies.

Ocean carbon is an indicator of climate change



Burning fossil fuels, increases the CO₂ of the atmosphere and about 27% of the cumulative emissions of CO_2 has dissolved into the ocean. The quantification of anthropogenic carbon in the ocean has been made possible due to sustained efforts at collecting interior ocean carbon measurements over several decades and indicate increase pCO₂ in the ocean causing decreases in ocean pH, a process called ocean acidification. Measurements of two of four variables are required to monitor ocean carbon: pH, total alkalinity, total dissolved inorganic carbon, and partial pressure of CO_2 .

Seawater CO₂ Reference Materials

Andrew Dickson, at Scripps Institution of Oceanography, has provided reference materials for ocean carbon since 1990. At peak production capacity, the lab produces a little over 10,000 bottles of seawater per year which supply assigned values for:

- Total alkalinity (A_{τ})
- Total dissolved inorganic carbon (DIC)



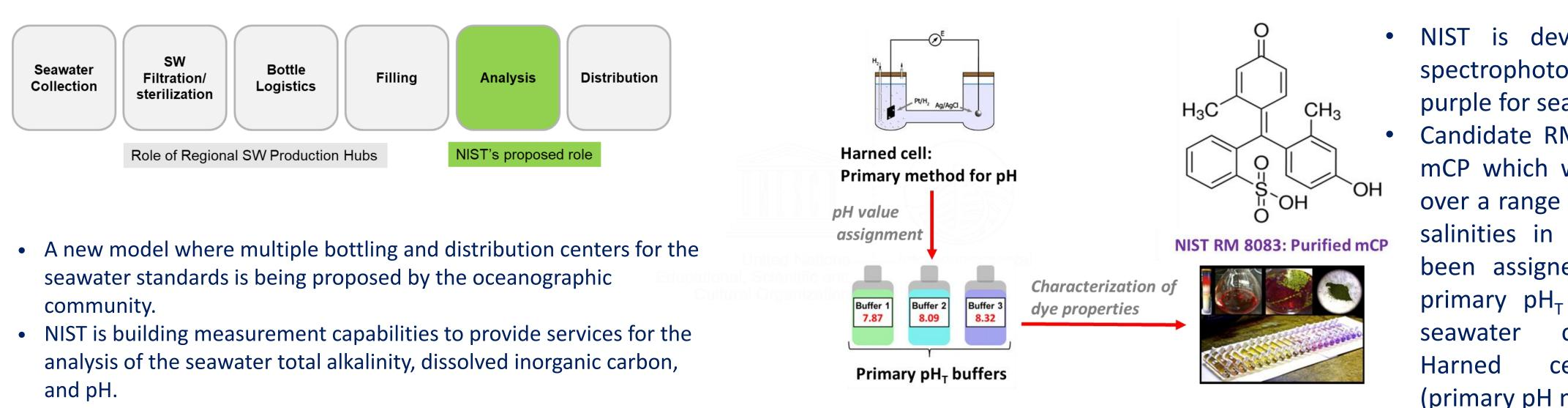




Bureau International des Poids et Mesures



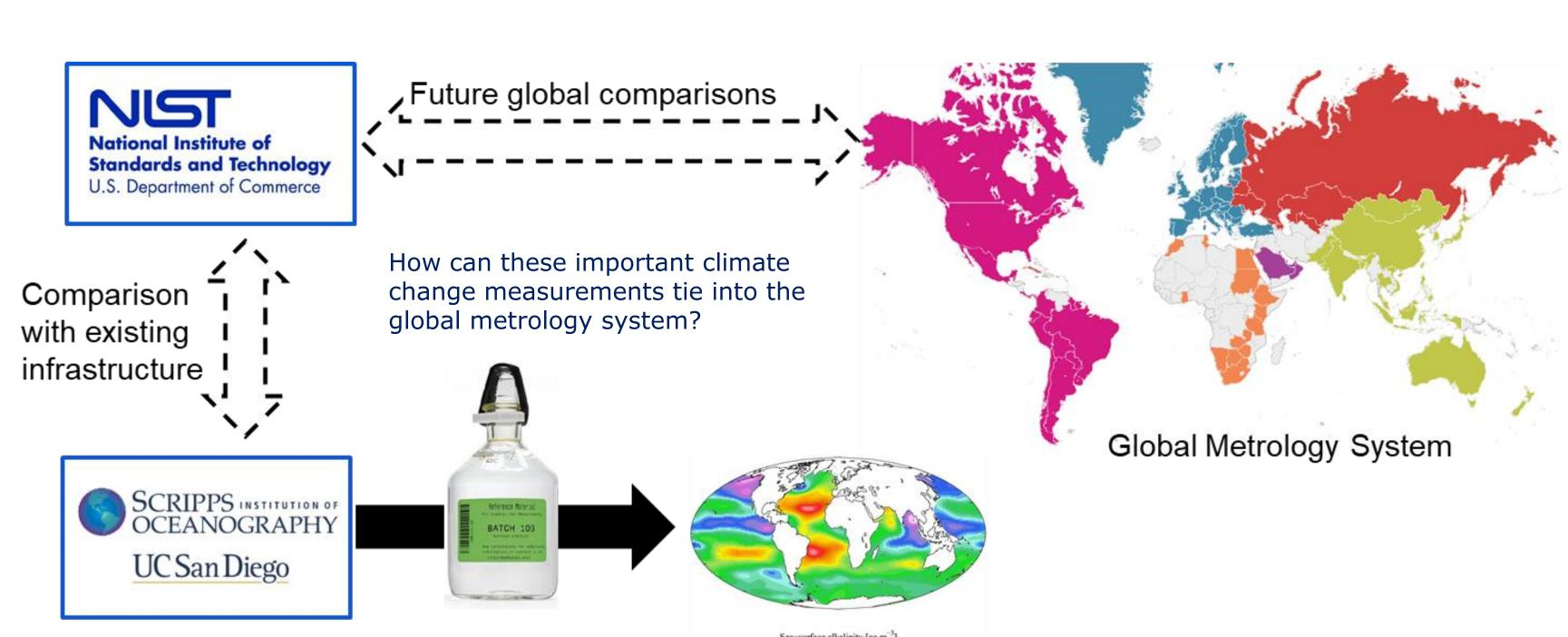
Proposed New Production Model



Total Alkalinity (*A*₁**)** Timeline ~ 3 years

- $A_{\rm T} = [{\rm HCO}_3^{-1}] + 2[{\rm CO}_3^{-2}] + [{\rm B}({\rm OH})_4^{-1}] + [{\rm OH}^{-1}] + [{\rm HPO}_4^{-2}] + 2[{\rm PO}_4^{-3}]$ + $[SiO(OH)_3^-]$ + . . . - $[H^+]_F$ - $[HSO_4^-]$ - [HF] - $[H_3PO_4]$ - . . .
- Determined by potentiometric titration of a sample with strong acid.
- Titration data in the range pH = 3.5 to pH = 3.0, used to determine equivalence point.
- Coulometric determination of acid titrant amount content.

Global Metrology Connections



Disclaimer: Certain commercial equipment, instruments, or materials are identified in this poster to specify adequately the experimental procedure. Such identification does not imply recommendation or endorsement by the National Institute of Standards and Technology, nor does it imply that the materials or equipment identified are necessarily the best available for the purpose.



Spectrophotometric Seawater pH Timeline ~ 2 years

Total Dissolved Inorganic Carbon (C_T) Timeline ~ 3 - 5 years

$C_{T} = [HCO_{3}^{-}] + [CO_{3}^{2-}] + [CO_{2}^{*}]$

Quantifying total CO₂ from a water sample is quite different from gaseous samples requiring acidification and extraction before collection into flame-off tubes.

- Construct a vacuum extraction line
- Determine efficiency of gas extraction from seawater.
- Develop methods using optical, GC and isotope ratio mass spectrometry analysis to determine total dissolved inorganic carbon and δ^{13} C.

Recommendations:

- carbon RMs.
- Leverage the global support of these measurements.
- global metrology system to
- the creation of regional centers.

NIST is developing a RM for spectrophotometric pH, m-cresol purple for seawater (RM 8083). Candidate RM 8083 is a purified mCP which will be characterized over a range of temperatures and salinities in buffers which have been assigned pH values using buffers in artificial characterized with cell measurements (primary pH measurements).



 Use NMI's existing capabilities to certify values for seawater

metrological infrastructure in • Tie field measurements into the ensure long-term traceability. Create a structure to support production and distribution